
Click here to email Sales@Eco-BuildingProducts.com Click here to order online at Eco-BuildingProducts.com Click here to call us at 231.399.0700



## How to Install Electrical Flashing

(before WRB)


IMPORTANT: Always refet to house wrap or building paper manufacturer's guidlines




Slide Quickflash® panel onto electrical box firmly pressing panel against the wall or studs.



Using non-corrosive fasteners, secure the Quickflash® panel to the structure from the midpoint of the panel to the top.



Slide the weather resistant barrier underneath the Quickflash® panel to the bottom of the electrical box.



Install the weather resistant barrier carefully cutting an opening around the protruding electrical box, over the top of Quickflash® panel using shingle style method extending to the bottom of flashing panel or further.